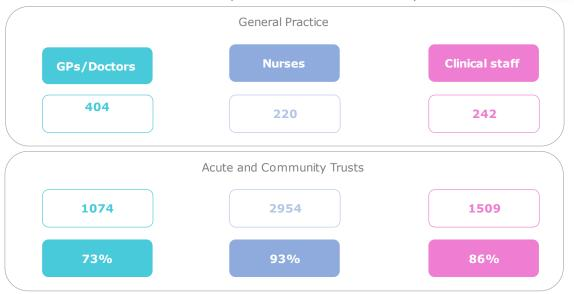
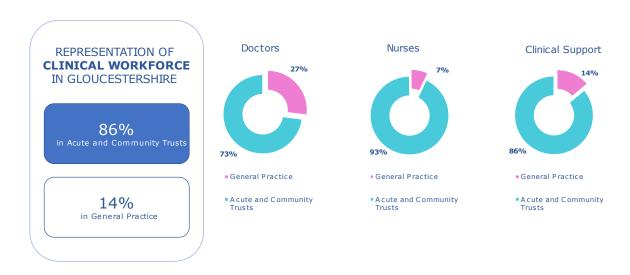
Gloucestershire Workforce Statistics General Practice compared with Acute and Community Trusts







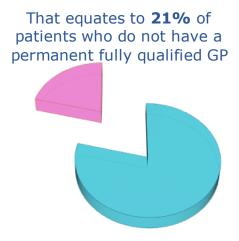
Gloucestershire Workforce Statistics

336 Qualified, Permanent
FTE GPs
in Gloucestershire

682161 patients

That's 2030 patients
per FTE GP

The BMA recommends a
maximum of
1600 patients per FTE GP



^{*} NHS DIGITAL WORFORCE DATA FEBRUARY 2023 **ALL FIGURES ARE FTE *** INCLUDES GPS/DOCTORS IN TRAINING BUT EXCLUDES LOCUMS